Preoperative Assessment of Surgical Patients

Overview

- Introduction.
- Purpose of pre-operative assessment.
- Assessment (History, physical examination).
- Appropriate tests.

SLCOA National Guidelines / Pre-operative preparation & Post - operative care

Introduction

- The main goal of preoperative assessment is to improve the outcome of surgery and anaesthesia.
- Consultation by an anaesthetist is essential for the medical assessment of a patient prior to anaesthesia for surgery or any other procedure to ensure that the patient is in optimal condition for the procedure.
- Clinical history & examination based assessment has to be carried out initially followed by the appropriate investigations where indicated.

Purpose of pre-operative assessment

This enables the identification of those patients who require:

- Few or no pre op investigations.

- Targeted investigations.

- Further assessment or referral after specific investigations

Objectives of pre -operative assessment



1. Identify potential anaesthetic difficulties.



2. Identify existing medical conditions.



3. Improve safety by assessing and quantifying risk.



4. Allowing planning of peri -operative care.



5. Provide opportunity for explanation and discussion to allay fear and anxiety

The Goal



 The goal of the evaluation of the healthy patient is:

•

• To detect unrecognized disease and risk factors that may increase the risk of surgery above baseline

 To propose strategies to reduce this risk

The anaesthetic pre- op assessment clinic

- Provides the opportunity for anaesthetist to see patients with potential anaesthetic problems early.
- Should preferably involve a consultant anaesthetist/ a senior medical officer in anaesthesia.
- Should have staff and equipment, facilities for X-ray, ECG, and other pre operative testing

- Do you usually get chest pain or breathlessness when you climb up two flights of stairs at normal speed
- 2. Do you have kidney disease
- Has anyone in your family (blood relatives) had a problem following an anaesthetic
- 4. Have you ever had a heart attack
- Have you ever been diagnosed with an irregular heartbeat
- 6. Have you ever had a stroke
- If you have been put to sleep for an operation were there any anaesthetic problems
- 8. Do you suffer from epilepsy or seizures
- Do you have any problems with pain, stiffness or arthritis in your neck or jaw
- Do you have thyroid disease
- 11. Do you suffer from angina
- 12. Do you have liver disease
- 13. Have you ever been diagnosed with heart failure
- 14. Do you suffer from asthma
- 15. Do you have diabetes that requires insulin
- 16. Do you have diabetes that requires tablets only
- Do you suffer from bronchitis



Assessment



History



Physical examination



Investigation

History

- A review of patient's present and past medical and surgical history.
- A review of drugs and anaesthetic related problems in the patient and in the immediate family circle

Age

• Much of the risk associated with age is due to increasing numbers of comorbidities (as cognitive or functional impairment, malnutrition, and frailty).

 Age should not be used as the sole criterion to guide preoperative testing or to withhold a surgical procedure.

Famliy History

Malignant Hyperthermia
Pseudo cholinesterase deficiency
Bleeding disorders

Social History

Smoking:

Short term:

Increadesd myocardial oxygen demand and decreased oxygen delivery

Long term:

decreased immune function and decreased clearance

Past medical & surgical Hx

Many diseases have direct effect on general and anesthetic treatment and outcome

Any previous operation or bleeding tendency

Any previous reaction to anaesthetic agent

Drugs and Allergic Hx

interaction with anesthesia (MAOI)

Related with sudden withdrawal(steroids)

Drugs for HTN, IHD to be continued over perioperative period

Anticoagulant drugs (aspirin, warfarin)

HRT

Physical Examnaton

- · Includes a full physical examination
- Don't rely on the ex. of others. Surgical signs may change and others may miss imp pathology

"What mind doesn't know, eyes cant see"

 No step is omitted and added advantage of familiarizing what is normal so that abnormalities can be more recognised

- General Ex. Including vitals.
- Cardiac ex. (JVP, HS)
- Respiratory Ex. (trachea, accessory ms, percussion, auscultation)
- Abdominal Ex.
- CNS
- Musculoskeletal system
- Peripheral vasculature
- Local Ex
- Body orifices

Emergency Physical Examination

- The routine examination must be altered to fit the circumstances.
- A,B,C,D,E
- Secondary survey(head to toe)
- When a number of emergencies present at same time-Triage

Overall risk of surgery

• ...is extremely low in healthy individuals

Assessment of risk of surgery

- There are few patients who have no risk for surgery
- It is important to quantify the risks involved so they be discussed with the patients
- Two main prognostic scoring systems which are in current use are

□APACHE SYSTEM

□ASA SYSTEM

ASA System

- · "American Society of Anaesthesiologist"
- · It is very simple and widely accepted
- 50% patients presenting for elective surgery are in ASA Gr
 I
- Operative mortality rate for these patients is less than 1 in 10,000

ASA Grading and Predictive Mortality

ASA Grade	Definition	Mortality %
I	Normal healthy individual	0.06
п	Mild systemic disease that doesn't limit activity	0.4
Ш	Severe systemic disease that limits activity	4.5
IV	Severe systemic disease that is constant threat to life	23
v	Moribund, not expected to survive 24hrs with or without surgery	51

Clinical Predictors of increased risk

Major predictors

Acute or recent MI
Unstable or Severe Angina
Strongly positive stress test
Decompensated heart failure
Severe Valvular disease
Significant Arrythmias

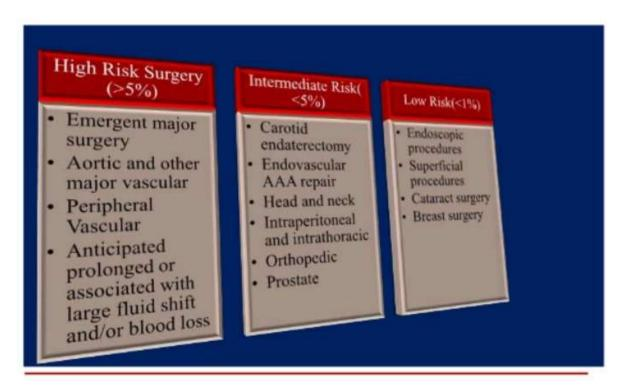
Intermediate predictors

Mild angina
Previous MI by history or by Q waves
Compensated heart failure
Diabetes
Renal insufficiency (Cr > 2.0)

Minor predictors

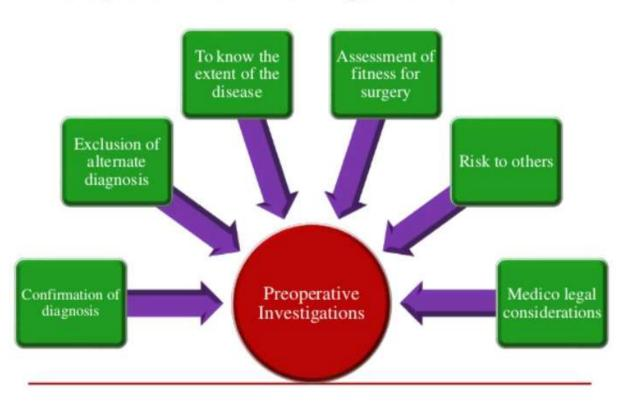
Advanced Age
Abnormal ECG(LVH,LBBB,ST changes)
Low functional capacity
h/o of stroke
Uncontrolled systemic hypertension

Surgery Related Risk



 Assessment should be completed by classifying the patients according to ASA physical status and grading of surgery so that high risk patients with poor reserves will require consultation with specialists to help optimize the physical status for surgery and anaesthesia.

Preoperative Investigations



Blood tests:

- Full blood count (when to perform?)
 - All emergency preoperative cases
 - All elective preoperative cases over 60 years
 - All elective preoperative cases in adult females
 - If surgery is likely to result in significant blood loss
 - Suspicion of blood loss, anemia, sepsis, CKD, coagulation problems

Blood tests

- Urea and electrolytes (when to perform?)
 - All preoperative cases over 65 years
 - All patients with cardiopulmonary disease or taking diuretics or steroids
 - All patients with h/o renal/liver disease or abnormal nutritional state
 - All patients with h/o diarrhea, vomiting other metabolic/endocrine disease
 - All patients with IVF for more than 24 hrs.

Blood Tests:

Amylase:

 Perform in all adult emergency admissions with abdominal pain, prior to consideration of surgery

Random Blood Glucose:

- Acute abdomen
- Elective cases with DM, malnutrition, obesity
- Elective cases over 60

Coagulogram studies:

- h/o of bleeding disorder, liver disease or excessive alcohol use
- Patients receiving anticoagulants(PT/INR done on the morning of surgery for patients instructed to discontinue warfarin)
- Cardiothoracic surgery
- Vascular surgery
- Angiographic procedures
- Craniotomy procedures

Liver function tests

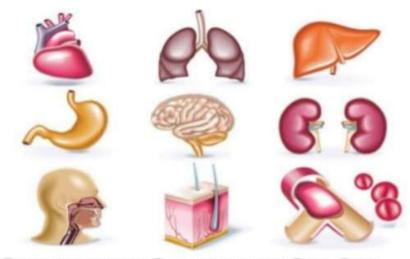
- All patients with upper abdominal pain, jaundice, hepatic disease
- Alcoholic
- · Screening for Hepatitis B and Hepatitis C

Blood group/ cross match

- · Emergency preoperative case
- Suspicion of blood loss, anemia, coagulation defects
- Procedure on pregnant ladies

Chest X-ray:

- All elective preoperative cases over 60 years
- · All cases of cervical, thoracic or abdominal trauma
- Acute respiratory symptoms or signs
- Previous CRD or no recent CXR
- Thoracic surgery
- Malignant disease
- Viscous perforation
- Recent h/o TB
- Thyroid enlargement



SYSTEM WISE APPROACH TO PREOPERATIVE EVALUATION

CARDIOVASCULAR SYSTEM

- The contribution of cardiovascular disease to perioperative mortality in noncardiac surgery is significant
- In US, about 30% of patients undergoing surgery have significant coronary artery disease or other cardiac co morbid condition
- Much of the preoperative risk assessment and patient preparation centers on cardiovascular disease

Cardiac Risk Indices

 Various assessment tools for stratification of the cardiovascular portion of anesthetic risk have been devised:

☐Goldman Cardiac Risk Index, 1977

- ■Detsky Modified Multifactorial Index. 1986
- ☐ Eagle's Criteria for Cardiac Assess,ent,1989
 - Revised Cardiac Risk Index

Goldman Cardiac Risk Index

•Third heart sound or jugular venous distension	11
•Recent my ocardial infarction	10
Nonsinus rhythm or premature atrial contraction on ECG	7
•>5 premature ventricular contractions	7
•Age >70 yrs	5
•Emergency operations	4
Poor general medical condition	3
•Intrathoracic, intraperitioneal or aortic surgery	3
•Important valvular aortic stenosis	3

Cardiac complication rate

0-5 points = 1% 6-12 points = 7% 13-25 points = 14% >26 points = 78%

Revised Cardiac Risk Index

•Ischemic heart disease	
Congestive heart failure	
•Cerebral vascular disease	
•High risk surgery	
Preoperative insulin treatment of diabetes	
•Preoperative creatinine level >2 mg/dl	

Each increment in points increases risk for postoperative myocardial morbidity

 A joint committee of ACC and AHA have developed a stepwise approach to preoperative cardiac assessment for non cardiac surgery

- This methodology takes into account:
 - Previous coronary revascularization
 - Clinical risk assessment: major, intermediate, minor
 - Functional capacity

- Surgeon and the consultants
 - · weigh the benefits vs. risk of the procedure
 - · whether the perioperative intervention is beneficial
- Perioperative intervention includes:
 - Coronary revascularization (bypass or percutaneous transluminal angioplasty)
 - · Modification of choice of anesthetic
 - · Invasive intraoperative monitoring
- Patients having PCI with stenting should defer the elective procedure for 4 6 weeks (or less depending on the type of stent)
- In case of MI, elective surgery should be postponed for 4-6 weeks
- Medical therapy with beta blockers have been recommended as per ACC/AHA guidelines:

Nutritional assesment

- · Malnutrition increases increases risk of
 - morbidity, wound infection, sepsis, pneumonia, delayed wound healing, anasmotic complication.
- Assesment include careful history and examination.
- Usual weight, recent wt loss, loss of muscle bulk, change in bowel habit.
- IBS,DM,bulmia and anorexia nervosa.
- Nutritional risk assesement (15.19x sr albumin g/dl+41.7x present wt/usaual weight.
- NRI < 83% indicates increased mortality.

NRI < 83% indicates increased mortality

Thank you